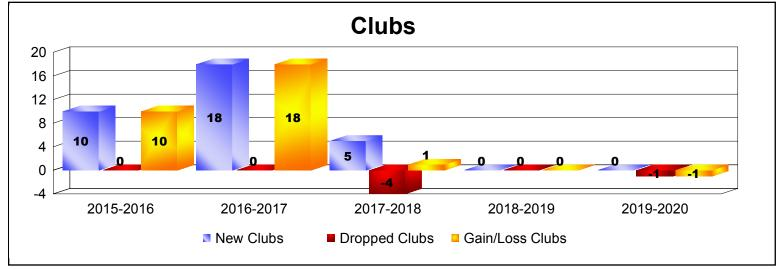
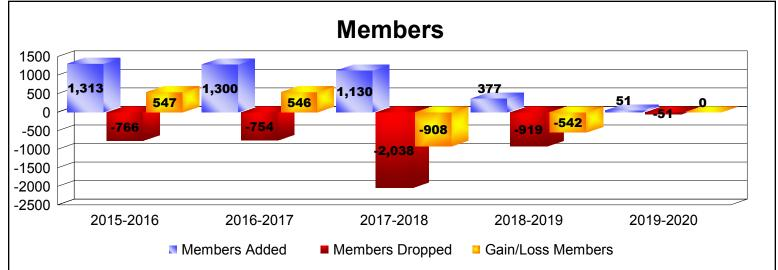
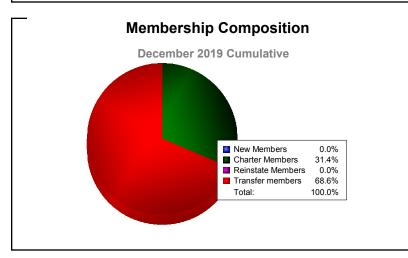
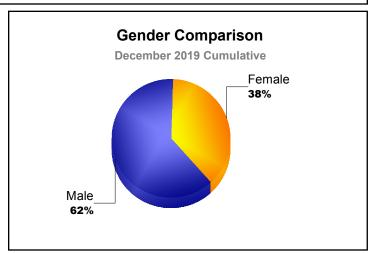
District 380 As of December 2019 Cumulative

Year	New Clubs	Dropped Clubs	Gain/ Loss Clubs	New Members	Charter Members	Reinstate Members	Transfer Members	Total Member Added	Total Members Dropped	Gain/ Loss Members
2015-2016	10	0	10	757	380	146	30	1313	-766	547
2016-2017	18	0	18	672	562	43	23	1300	-754	546
2017-2018	5	-4	1	510	377	208	35	1130	-2038	-908
2018-2019	0	0	0	192	70	63	52	377	-919	-542
2019-2020	0	-1	-1	0	16	0	35	51	-51	0
Average	7	-1	6	426	281	92	35	834	-906	-71









MBR0065 Page 1 of 1 1/6/2020 4:33:37AM